# Research Article

# Adaptive Message Rate Control of Infrastructured DSRC Vehicle Networks for Coexisting Road Safety and Non-Safety Applications

## Wenyang Guan,<sup>1</sup> Jianhua He,<sup>2</sup> Chao Ma,<sup>1</sup> Zuoyin Tang,<sup>2</sup> and Yue Li<sup>1</sup>

<sup>1</sup> College of Engineering, Swansea University, Swansea SA2 8PP, UK <sup>2</sup> School of Engineering and Applied Science, Aston University, Birmingham B4 7ET, UK

Correspondence should be addressed to Chao Ma, mac1@aston.ac.uk

Received 22 April 2012; Revised 20 June 2012; Accepted 25 June 2012

Academic Editor: Lin Bai

Copyright © 2012 Wenyang Guan et al. This is an open access article distributed under the Creative Commons Attribution License, which permits unrestricted use, distribution, and reproduction in any medium, provided the original work is properly cited.

Intelligent transport system (ITS) has large potentials on road safety applications as well as nonsafety applications. One of the big challenges for ITS is on the reliable and cost-effective vehicle communications due to the large quantity of vehicles, high mobility, and bursty traffic from the safety and non-safety applications. In this paper, we investigate the use of dedicated short-range communications (DSRC) for coexisting safety and non-safety applications over infrastructured vehicle networks. The main objective of this work is to improve the scalability of communications for vehicles networks, ensure QoS for safety applications, and leave as much as possible bandwidth for non-safety applications. A two-level adaptive control scheme is proposed to find appropriate message rate and control channel interval for safety applications. Simulation results demonstrated that this adaptive method outperforms the fixed control method under varying number of vehicles.

## 1. Introduction

Intelligent transport system (ITS) has received wide interests since the last decade due to its huge potentials on traffic safety applications, business logistics, route planning, entertainment, and many other applications. However, one of the big challenges for ITS is on the vehicle machine to machine communications. Due to the large quantity of vehicles, high mobility, and bursty traffic from the safety and nonsafety applications, the traditional cellular networks can not provide cost effective and real-time communications for largescale ITS applications, especially for safety applications. On the other hand, among the broad ITS applications, road traffic safety applications have been a subject of worldwide concern. It has been extensively studied to actively prevent accidents or passively minimize the consequences of accidents. Driven by advances in wireless communications and mobile networking, collaborative safety applications (CSAs) enabled by vehicular communications are widely considered to be key for the success of future road safety [1]. Vehicle to vehicle (V2V) and vehicle to infrastructure (V2I) communications can enable exchange of vehicle information and proactive warning of potential hazards for collaborative

safe application, such as emergency stops, merging traffic, vehicles in a driver's blind spot, imminent collision, and driving assistant messages that related to safety driving.

Among direct V2V communication technologies, dedicated short-range communications (DSRC) is a strong candidate for CSA. Compared to cellular networks, it can provide very high data transfer rates at low cost in circumstances where minimal communication latency and isolated relatively small communication zones are important. DSRC technology is robust and can be built into large-scale vehicles [2–4]. The US Federal Communications Commission (FCC) has allocated 75 MHz of spectrum in the 5.9 GHz band for DSRC [5]. DSRC standards are currently being developed by organizations including the IEEE [6] and the Society of Automobile Engineers (SAE). IEEE is specifying a wireless access in vehicular environment (WAVE) for DSRC to provide seamless, interoperable V2V, and vehicle to roadside unit (RSU) (V2R) communication services [6]. SAE is defining a standard message set and data dictionary for DSRC-based vehicle safety applications. The US National Highway Traffic Safety Administration (NHTSA) has undertaken several projects to test vehicle safety applications performance by simulation and field experiments.

To reduce system costs, both road safety applications and non-safety applications are likely to be deployed over multiple DSRC channels. According to the specified multichannel operations, time-division multiplexing is used for the DSRC devices to monitor the control channel (CCH) for safety information and service channels (SCH) for non-safety applications. All the DSRC devices need to monitor CCH at the CCH intervals. One big challenge for the coexisting safety and non-safety application is how to effectively ensure QoS for safety applications while leave as much as bandwidth for non-safety applications. Safety applications have higher priority and they have stringent requirements for reliable real-time message delivery, as excessive message delays or message loss hinders the effectiveness of CSA and can even cause unexpected negative consequences. However, the QoS requirements are hard to be met by the random channel access specified in the IEEE 802.11 DCF [7-10]. On the other hand, the non-safety applications should not get as much bandwidth as possible to provide efficient non-safety services. For the safety applications, their QoS perceived are affected by a wide range of factors, such as resource provisioning and congestion control. In this paper, we consider two major types of safety applications: event-driven safety applications (ESA) and periodic safety applications (PSA). Their QoS can be differentiated by channel access schemes and message rate control schemes. ESA is designed to be used for emergency scenarios. It creates and broadcast messages if accidents happened or are emerging. PSA is designed for announcing existence of a vehicle and broadcast non-emergent messages. PSA messages are periodically generated and broadcasted to help build mutual awareness and implement some simple CSAs [1]. Compared to PSA messages, ESA messages have higher priority to inform or make a caution to the following vehicles with global positioning system (GPS) information included.

With the challenges on the development of coexisting safety and non-safety applications over DSRC-based vehicle networks, it is important to improve the utilization of the limited spectrum resources for DSRC networks, while meeting the QoS requirements for the road safety applications. In this paper, we propose an adaptive control scheme to avoid network congestion and provide good QoS for safety applications. The objectives are to provide high-availability and low-latency channel for high-priority, ESA messages and maximize channel utilization for low priority PSA messages and non-safety applications. To facilitate the adaptive control of the DSRC networks, we use an off-line simulation based approach to find out the best possible configurations of CCH interval, safety message rate, and channel access parameters for given combinations of safety QoS requirements and the number of vehicles. Here we assume each vehicle in the network is equipped with a DSRC radio. A utility function is proposed to take the QoS requirements of safety applications into account and solve the multiple objectives optimization problem for the coexisting safety and non-safety applications. The identified configurations are then adaptively used online by a roadside access point (AP) for both CCH interval control and channel access control. We focus on the broadcast-based safety applications in this paper.

In the literature, Wang and Hassan [11] investigated the impact of CCH interval on the QoS of single safety application and channel availability for non-safety applications. However, the service differentiated channel access and congestion control are not considered in [11]. The authors have studied adaptive message rate control for DSRC vehicle networks, in which safety message rate is controlled in a distributed manner by the vehicles in freeways [10]. In this paper, the focus is on a road intersection where an access pointer (AP) is deployed for centralized network control. A distributed message rate control method for ad hoc vehicle networks is proposed for single safety application in [12]. A centralized message rate control in road intersections is studied for two differentiated safety application in [13]. However, it is noted that all the above works have not considered the impact and adaptive configuration of CCH interval.

The remaining of this paper is organized as follows. We briefly introduce the background knowledge on DSRC and 802.11p Standard in Section 2. Section 3 presents the design of the adaptive congestion control method. Numerical results are presented in Section 4. Finally, we make a conclusion in Section 5.

#### 2. Background

2.1. DSRC Standard Activities. For economic concerns, DSRC is expected to provide both road safety and commercial services. The overall WAVE architecture developed by IEEE for DSRC includes IEEE 802.11p (MAC and PHY standards) and IEEE Std 1609.1 to 1609.4. At the MAC layer, IEEE 802.11p is based on IEEE 802.11e, which has been augmented with QoS support. IEEE 802.11e can provide multiple priorities to different applications by differentiating DCF-based channel access parameters [7]. At the physical layer, 802.11p is the same as 802.11a except that 802.11p is operated with 10 MHz bandwidth instead of 20 MHz for 802.11a. More details on the 802.11 channel access schemes is referred to in [7].

Multichannel operation is specified in IEEE Std 1609.4. In the multichannel framework, a control channel (CCH) is to be used exclusively for road safety messages and service announcements, while the other channels are service channels (SCH). It is required that all WAVE devices need to monitor CCH at regular intervals. To account for the devices that can not simultaneously monitor CCH and SCH, synchronization procedure has been proposed to coordinate the channel using time-division multiplexing [14]. A synchronization interval comprises a CCH interval, a SCH interval, and two guard intervals.

2.2. Channel Access in 802.11p Standard. For each Access Category (AC), an enhanced distributed coordination access (EDCA) process will be started to contend for transmission opportunities (TXOPs) using a set of distinct EDCA parameters, including arbitration interframe space (AIFS) instead of DIFS in DCF. AIFS(AC) is determined by AIFS(AC) = SIFS + AIFSN(AC), where AIFSN(AC) is an integer indication of the number of slots that a station belonging to AC should defer before either invoking a backoff or starting a

TABLE 1: Default EDCA parameter set.

AC	Example	CWmin	AIFSN
AC0	BK	a CWmin	9
AC1	Best effort (BE)	a CWmin	6
AC2	Video	(a CWmin + 1)/2 - 1	3
AC3	Voice	(a CWmin + 1)/4 - 1	2

transmission after a SIFS duration. AC values of 0, 1, 2, and 3 present background, best effort, video, and voice, as shown in Table 1, respectively.

#### 3. Adaptive Control Scheme

In this section, we present a two-level adaptive control scheme for the coexisting safety and non-safety applications. For the safety applications, we consider both emergency and routine safety applications. We take a road intersection as an example network scenario where a fixed roadside AP has the full control of setting for the CCH interval and other system parameters. In the first level, the time allocated to the CCH and the SCH is controlled and adapted according to traffic loads in a relatively long-time scale. In the second level, adaptive congestion control is applied to the CCH in a relatively short-time scale. The objectives of the design are to ensure QoS of high priority ESA messages while maximizing channel utilization for low priority PSA messages and non-safety applications. The reason to maximize channel utilization for low priority PSA messages is that low priority PSA applications which coexist with ESA application over the DSRC control channel are also important for CSA. For example, periodically broadcasted PSA messages which include vehicle positions enable mutual awareness.

There are two major parts included in the adaptive control scheme. The first part is an offline procedure to find out the optimal configurations of CCH interval, message rate, and backoff exponent (BE) for a set of QoS requirements and given number of vehicles. These optimal configurations are then applied in the second part where the roadside AP requests the vehicles to update the configurations according to the QoS requirements and an estimated number of vehicles in the road intersection.

It is noted that in addition to the control of CCH interval and message rate, a MAC layer blocking mechanism is used by all the vehicles for safety applications [10]. The MAC layer blocking mechanism is used to immediately block low priority PSA messages by a vehicle if it detects that the channel is busy for longer than a channel busy threshold in any CCH interval. The proposed adaptive control scheme is implemented in a centralized manner. This is different from traditional network congestion control protocols such as TCP and TFRC protocols, which control only the packet transmission rate and are implemented in a distributed approach at the transport layer. The proposed method is also different from distributed rate adaptation method proposed in [10] as the AP can fully control the system configurations for the vehicles in the road intersection. 3.1. Offline Determination of Optimal Configurations. To facilitate the adaptive control, we use an offline simulationbased approach to find out the best possible configurations of CCH interval, safety message rate, and channel access parameters for given combinations of and safety QoS requirements (e.g., message successful probability and message delivery delay) and the number of vehicles.

Here offline simulation approach means determination of optimal configurations by simulation of a system that is not in operation, which is contrast to the approach that may be used to adaptively find the proper configurations from the real system in operation. A simulator is developed for this purpose. Although it is possible to use analytical models to determine the optimal configurations, we believe the analytical models may not be efficient to take into account the complex system operations and parameters, such as unsaturated traffic load, MAC layer backoff, and blocking.

A challenge on the determination of optimal configuration is the multiple objectives optimization for the whole vehicle network, namely, provisioning of high available channel for ESA messages and high channel utilization for PSA messages, and leaving more channel time to non-safety applications. For example, a low PSA message rate will present higher channel availability to ESA messages but at the cost of less transmitted PSA messages. To tackle the multiple objective optimization problem, we use a utility function to find out the combination of BE, message rate, and the minimal CCH interval which can satisfied the specific QoS. In the proposed utility function, the performance metrics of message success probability, average transmit delay, and transmit rate are taken into account. It is noted that there could be alternative utility functions defined for the multiple objective optimization problem. Investigation of alternative utility functions is left for our future work.

Let  $P_e$  and  $P_p$  denote message success probability for ESA messages and PSA messages, respectively. Let  $D_e$  and  $D_p$  denote message delivery delay for ESA messages and PSA messages, respectively. Let  $R_e$  and  $R_p$  denote the average number of successfully received ESA messages and PSA messages by one vehicle in one second, respectively. We can have the following proposed utility function (denoted by  $\Theta$ ):

$$\Theta = R_e + (P_{s,e} - P_{\text{thr},e})^+ + (D_{\text{thr},e} - D_e)^+ + R_p + (P_{s,p} - P_{\text{thr},p})^+ + (D_{\text{thr},p} - D_p)^+,$$
(1)

where  $P_{\text{thr},p}$  and  $P_{\text{thr},p}$  are preset thresholds for the message success probability of ESA and PSA messages, respectively.  $D_{\text{thr},p}$  and  $D_{\text{thr},p}$  are preset thresholds for delivery delay of ESA and PSA messages, respectively.

The threshold function  $(x)^+$  used in the utility function is expressed by

$$(x)^{+} = 0, \quad \text{if } x \le 0,$$
  
 $(x)^{+} = 1, \quad \text{if } x > 0.$  (2)

The reason that the threshold function is used is that for some given QoS requirements on the ESA and PSA applications, we want to maintain a message success

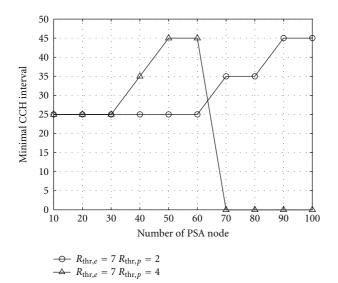


FIGURE 1: Minimal CCH interval satisfying the preset QoS requirements with  $R_{\text{thr},p} = 2$  and 4.

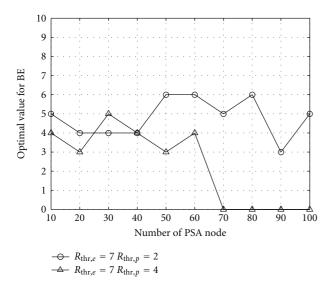


FIGURE 2: Optimal BE against the number of PSA vehicles with  $R_{\text{thr},p} = 2$  and 4.

probability larger than the message success threshold, a message delivery delay smaller than the delay thresholds and an average transmit rate larger than the rate threshold. If the requirement on one service metric (message success probability or delivery delay) is not satisfied, value  $\Theta$  will be set to 0 which means that rate of  $R_p$  is unusable from that specific service metric.

With the preset parameters, we can determine a configuration table which gives the minimal CCH interval and the optimal configuration of message rate, and BE which meet given QoS requirements with various number of vehicles in the network. Note that the determination of the optimal configurations is only needed at the roadside AP.

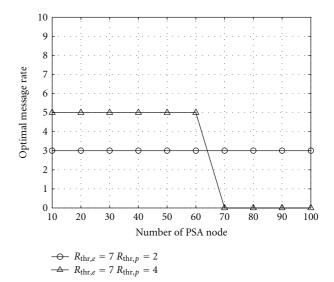


FIGURE 3: Optimal message rate against the number of PSA vehicles with  $R_{\text{thr},p} = 2$  and 4.

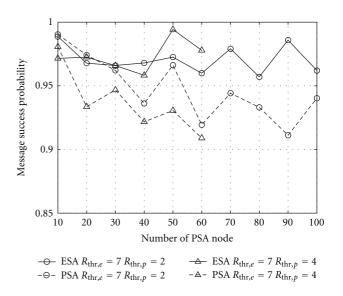


FIGURE 4: Message success probability against the number of PSA vehicles with  $R_{thr,p} = 2$  and 4.

3.2. Online Adaptation of Configurations. In this procedure, the AP applies the findings from the offline procedure on the minimal CCH interval and the optimal configurations of message rate for PSA applications. The procedure operates as follows. Firstly, the AP estimates the number of vehicles  $(N_{est})$  at the road intersection for every  $T_{est}$  seconds through the received PSA messages, which are broadcasted by the vehicles at the road intersection. In this paper, we set  $T_{est} = 60$ . According to the estimated number of vehicles and the preset QoS requirements, the AP looks up the configuration table to get the minimal CCH interval and the optimal configurations of message rate and BE. The value of CCH interval and the optimal configuration is then broadcasted

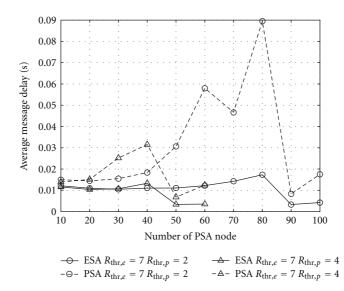


FIGURE 5: Message delivery delay against the number of PSA vehicles with  $R_{\text{thr},p} = 2$  and 4.

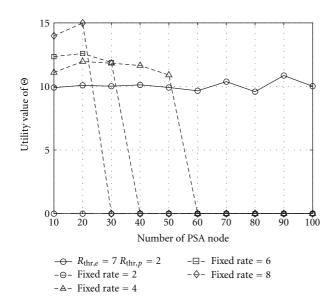


FIGURE 6: Utility  $\Theta$  of adaptive control and Type I FCS for  $R_{\text{thr},p} = 2$ .

in ESA messages by the AP at different time scales (every  $TS_{CCH}$  seconds for CCH interval broadcast and every  $TS_{rate}$  for message rate broadcast) to the vehicles at the intersection. In default,  $TS_{CCH}$  is set to 300 seconds and  $TS_{rate}$  is set to 30 seconds. Vehicles received the AP configuration instructions update their configurations accordingly. In addition, the AP keeps monitoring the safety applications QoS performances during the system operations. If the perceived QoS performances are better than the required, the CCH interval is increased with a step of 10 ms to improve the QoS performances for safety applications. In reverse the CCH interval is reduced with the same step if the QoS performances are poor than the QoS requirements.

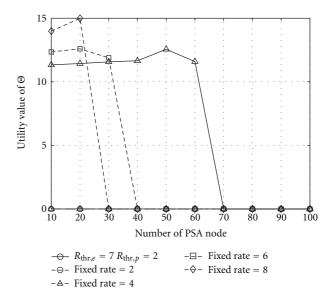
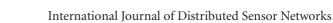


FIGURE 7: Utility  $\Theta$  of adaptive control and Type I FCS for  $R_{\text{thr},p} = 4$ .

#### 4. Numerical Result

We have built a discrete event-driven simulator to evaluate the performance of the adaptive control scheme for DSRC vehicle networks. All vehicles are located with uniform distribution along the roads at a junction and a roadside; AP is located at the center of the junction. We assume a single hop ad hoc network in which each vehicle can hear transmissions from other vehicles. For simplicity, we assume there are two classes of vehicles in the network. The first class of vehicles transmit only ESA messages while the second class of vehicles transmit only PSA messages. Message block event at MAC layer is triggered to provide high available bandwidth for ESA messages with a MAC blocking threshold of 70%



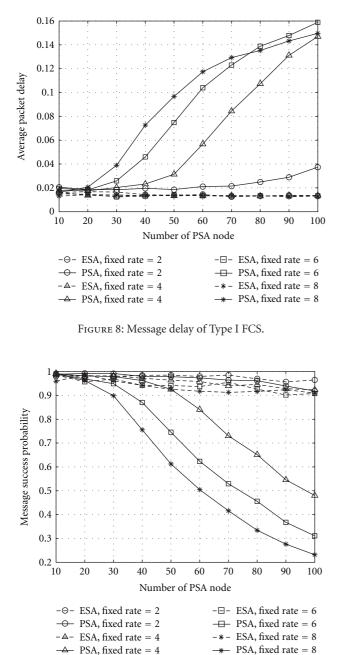


FIGURE 9: Message success probability of Type I FCS.

FIGURE 11: Utility  $\Theta$  of adaptive control and Type II FCS for  $R_{\text{thr},p} = 4$ .

[15, 25, 35, 45] ms, which corresponds to 30%, 50%, 70%,

and 90% of a 50 ms synchronization interval (SI), respec-

the optimal configuration of message rate, BE, and CCH

interval length. The minimal CCH interval length satisfying

the preset QoS requirements and the corresponding optimal configurations of BE and message rate is plotted against the

number of vehicles in Figures 1, 2, and 3, respectively. The

preset QoS requirements are with message success probabil-

ity  $P_{\text{thr},p} = 0.9$  and message rate  $R_{\text{thr},e} = 7$ ,  $R_{\text{thr},p} = 2$  and 4.

With the above parameter configurations, we obtained

tively.

in a single SI. Performance for MAC blocking thresholds of 50% and 90% is also investigated in the simulations. For simplicity, we assume that there are three first-class vehicles, which periodically send eight ESA messages per second. All safety messages have the same length of 250 bytes and are broadcasted at the rate of 3 Mbps. An ideal channel is assumed where a message can be successfully received if no collision happens.

We have used the following configurations for the thresholds in the proposed utility function:  $R_e = 7$ ,  $R_p$  ranging from 2 to 8,  $P_{\text{thr},e} = 0.9$ ,  $P_{\text{thr},p} = 0.9$ ,  $D_{\text{thr},e} = 0.02$ , and  $D_{\text{thr},p} = 0.1$ . The CCH interval is configurable in the set

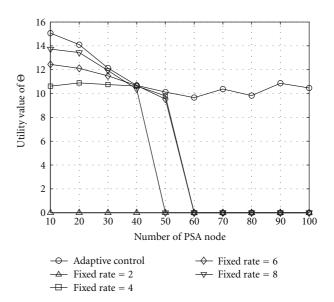
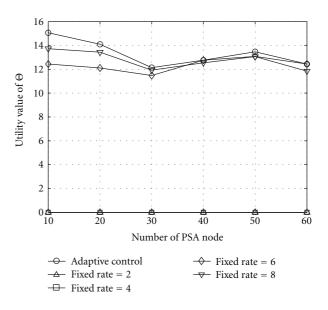


FIGURE 10: Utility  $\Theta$  of adaptive control and Type II FCS for  $R_{\text{thr},p} = 2$ .



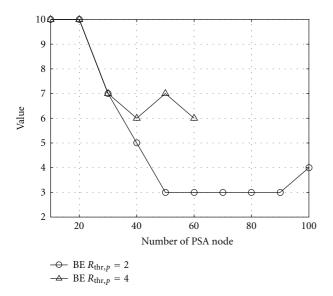


FIGURE 12: Optimal message rate of adaptive control scheme.

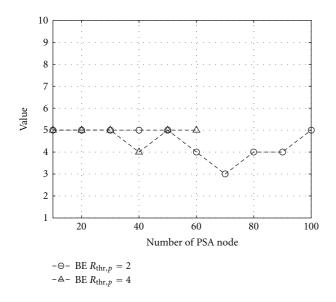


FIGURE 13: Optimal BE of adaptive control scheme.

It can be observed from Figure 3 that message rate must be at least 5 messages per second to satisfy the QoS requirement  $R_{\text{thr},p} = 4$ . However, the minimal CCH interval length is increased to 45 ms with 60 vehicles and  $R_{\text{thr},p} = 4$ . With more than 60 vehicles in the network, none combination of CCH interval and message rate can satisfy the QoS requirement. In these cases, message rate, BE, and CCH interval length are plotted as 0 in the figures.

Figures 4 and 5 present the performances of message success probability and delivery delay under the QoS requirement of  $R_{\text{thr},p} = 2$ , and 4. It can be seen that the combination of BE, rate, and CCH interval length selected by the offline procedure performs well in QoS provisioning, that is, ESA messages delay is lower than 20 ms, message success probability for both ESA and PSA is over than 90% as required.

We plot the utility value  $\Theta$  for QoS requirement of  $R_{\text{thr},p} = 2$  and 4 in Figures 6 and 7. For performance comparison, we plot the results obtained for a type fixed control scheme (called Type I FCS) in which the CCH interval and message rate are fixed irrespective of the dynamic traffic loads. For the Type I FCS we set BE to 4 and CCH interval length to 35 ms. Several fixed message rates are selected for comparison. It is observed from the figures that the adaptive control scheme can achieve larger utility than the Type I FCS in most of the cases. And more importantly the adaptive control scheme can use much smaller CCH interval length to satisfy safety applications QoS, which means non-safety applications are left with more channel time. In Figures 8 and 9, we plot the corresponding average message delay and success probability of ESA and PSA messages for Type I FCS.

Next we compare the performance of the adaptive control scheme with that of another type of fixed control scheme (called Type II FCS), which uses the CCH interval length identified in the adaptive control scheme but uses fixed message rate for PSA. The utility values of the adaptive control scheme and the Type II FCS are plotted in Figures 10 and 11 for the QoS requirements of  $R_{\text{thr},p} = 2$  and 4, respectively. We can see from Figures 10 and 11 that although Type II FCS can leave the same amount of channel time to non-safety applications as the adaptive control scheme, it has much smaller utility values than the adaptive control scheme due to the use of fixed message rates in the FCS. The optimal message rate and BE for PSA are plotted in Figures 12 and 13, respectively.

It can be observed from Figure 12 that with less vehicles in the network, message rate can reach as high as 10, and still meet the QoS requirement, and BE maintains stable relatively. With the number of vehicle increasing, message rate is as low as 3, and BE becomes unstable when  $R_{\text{thr},p} =$ 2, while none of any combinations can meet the QoS requirement when  $R_{\text{thr},p} = 4$ .

#### **5.** Conclusion

In this paper, we investigated a system control issue faced by the coexisting safety and non-safety application deployed over DSRC vehicle networks. A two-levels adaptive control scheme was proposed with one level on CCH interval control and the other level on message rate and channel access control. The objective is to ensure QoS requirements for safety applications while leaving as much bandwidth as possible for non-safety applications. An offline procedure is used to determine the optimal configurations of CCH interval, safety message rate, and channel access parameters. A utility function is proposed to solve the multiobjectives optimization problem and take the safety application QoS into account. The identified configurations are applied online by the roadside AP according to the estimated number of vehicles. Results demonstrate that the adaptive control scheme significantly improves system performances over the fixed control scheme with changing number of vehicles and QoS requirements from the road safety applications.

#### Acknowledgments

The work is supported by the UK Engineering and Physical Sciences Research Council (EPSRC) with Grant Reference no. *EP/1010157/1* and the National Natural Science Foundation of China (NSFC) under the Grant no. 61103177.

# References

- Vehicle Safety Communications Project, "Vehicle safety communications project," Final Report, CAMP IVI Light Vehicle Enabling Research Program DOT HS 810 591, 2006.
- [2] J. Zhu and S. Roy, "MAC for dedicated short range communications in intelligent transport system," *IEEE Communications Magazine*, vol. 41, no. 12, pp. 60–67, 2003.
- [3] S. Biswas, R. Tatchikou, and F. Dion, "Vehicle-to-vehicle wireless communication protocols for enhancing highway traffic safety," *IEEE Communications Magazine*, vol. 44, no. 1, pp. 74– 82, 2006.
- [4] D. Jiang, V. Taliwal, A. Meier, W. Holfelder, and R. Herrtwich, "Design of 5.9 GHz DSRC-based vehicular safety communication," *IEEE Wireless Communications*, vol. 13, no. 5, pp. 36–43, 2006.
- [5] Federal Communications Commission, FCC Report and Order FCC 03-324, 2004.
- [6] IEEE 802, Amendment For Wireless Access For the Vehicular Environment (WAVE), 2010.
- [7] IEEE Std 802, Wireless LAN Medium Access Control (MAC) enhancements for Quality of Service (QoS), 2005.
- [8] J. Yin, T. Elbatt, G. Yeung et al., "Performance evaluation of safety applications over DSRC vehicular ad hoc networks," in *Proceedings of the 1st ACM VANET International Workshop on Vehicular Ad Hoc Networks*, pp. 1–9, October 2004.
- [9] J. He, Z. Tang, T. O'Farrell, and T. M. Chen, "Performance analysis of DSRC priority mechanism for road safety applications in vehicular networks," *Wireless Communications and Mobile Computing*, vol. 11, no. 7, pp. 980–990, 2011.
- [10] J. He, H. H. Chen, T. M. Chen, and W. Cheng, "Adaptive congestion control for DSRC vehicle networks," *IEEE Communications Letters*, vol. 14, no. 2, pp. 127–129, 2010.
- [11] Z. Wang and M. Hassan, "How much of dsrc is available for non-safety use?" in *Proceedings of the 5th ACM VANET International Workshop on VehiculAr Inter-NETworking*, pp. 23–29, September 2008.
- [12] M. Torrent-Moreno, J. Mittag, P. Santi, and H. Hartenstein, "Vehicle-to-vehicle communication: fair transmit power control for safety-critical information," *IEEE Transactions on Vehicular Technology*, vol. 58, no. 7, pp. 3684–3703, 2009.
- [13] W. Guan and J. He, "Adaptive congestion control of DSRC vehicle networks for collaborative road safety applications," in *IEEE Workshop on Wireless Local Area Networks (WLN '11)*, 2011.
- [14] IEEE Std 1609, IEEE Trial-Use Standard For Wireless Access in Vehicular Environments (WAVE) Multi-Channel Operation, 2006.



**The Scientific** World Journal



Journal of Electrical and Computer Engineering

Rotating Machinery

Active and Passive



